STANDARD 7:

Chemical or physical treatments, such as sandblasting, that cause damage to historic materials shall not be used. The surface cleaning of structures, if appropriate, shall be undertaken using the gentlest possible means.





Insensitive masonry treatments.



Hire an experienced mason!!

STANDARD 8:


Significant archeological resources affected by a project shall be protected and preserved. If such resources must be disturbed, mitigation shall be undertaken.

Protect archeological resources...



STANDARD 9:

New additions, exterior alterations, or related new construction shall not destroy historic materials that characterize a property. The new work shall be differentiated from the old and shall be compatible with the massing, size, scale, and architectural features to protect the historic integrity of the property and its environment.



Egads!




Incompatible Additions



Masonic Temple

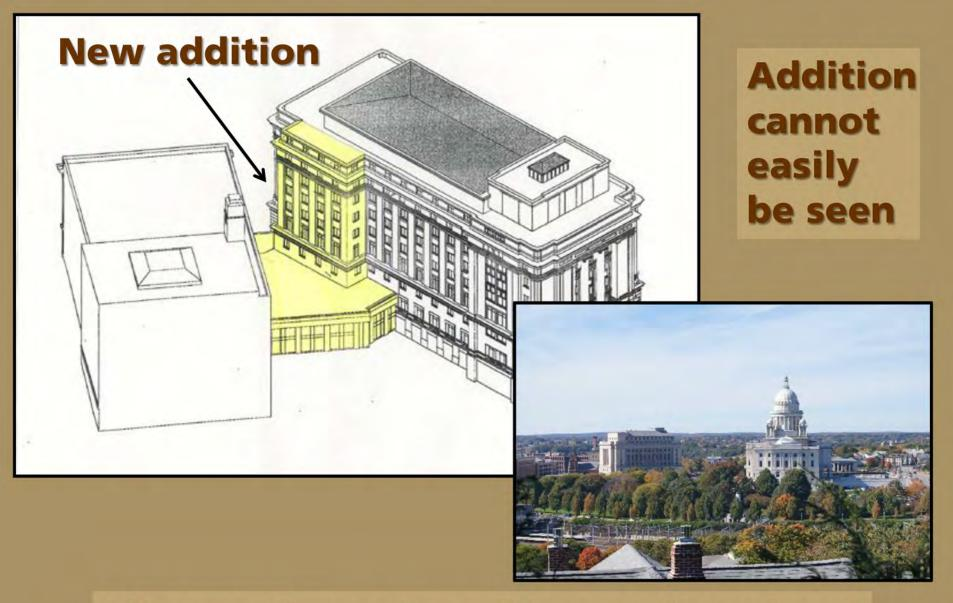






Proposed tower does not meet the Standards

Masonic Temple Providence, RI



Changed use to office and revised proposal...now meets the Standards!



Before




Compatible Addition



After





Roof-top "Additions"

Yowzah!

Lower Manhattan



Apartment Building New Orleans, LA

Compatible rooftop addition has limited visibility

STANDARD 10:

New additions and adjacent new construction shall be undertaken in a manner that if removed in the future, the essential form and integrity of the historic property and its environment would be unimpaired.



Performance Hall Vassar College Poughkeepsie, NY

Non-reversible treatment...





THE SECRETARY
OF THE INTERIOR'S
STANDARDS FOR
REHABILITATION &

ILLUSTRATED GUIDELINES ON SUSTAINABILITY FOR

Interactive version



http://www.nps.gov/tps/standards/applyingrehabiliatation.htm



Avoid these scenarios!





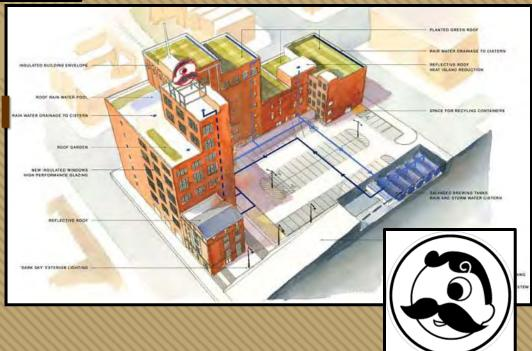
Flat-roofed buildings work well with solar panels

Panels are not visible from public view...





Terraced green roofs at Nationa Bohemian Brewery, Baltimore, MD





White roofs on flat-roofed buildings cannot be seen from the street



Image credited to "underdown.files.workpress.com

LEED Platinum







1700 High Street, Richmond, VA

For more tax and technical guidance...



www.nps.gov/tps

First-Time Users' Guide

National Park Service U.S. Department of the Interior



Incentives

Program Essentials Application Basics The Review Process Meeting the Standards for Rehabilitation Avoiding Incompatible Work



Photo: @ 1996 Don Pearse Photographers, Inc.

Incentives

Technical Preservation Services (TPS) has developed this information program to assist historic building owners, preservation consultants, community officials, architects and developers.

- ▶ Program Essentials answers questions about the 20% federal tax credit for rehabilitating historic buildings.
- ▶ Application Basics and The Review Process provide general guidance on the preparation and submission of application forms, documentation requirements, timing, reviews, and the overall decision-making process.
- Meeting the Standards for Rehabilitation explains how the Secretary of the Interior's Standards for Rehabilitation are applied to project work.
- Avoiding Incompatible Work shows examples of compatible and incompatible approaches to rehabilitation work.



This website provides basic information on the 20% tax credit. It is not intended to replace the more complete TPS program material online.

www.nps.gov/tps/tax-incentives/incentives/index.

Audrey Tepper Technical Preservation Services www.nps.gov/tps



National Park Service
U.S. Department of the Interior