## **Junior Ranger**

National Park Service U.S. Department of the Interior

Western Arctic National Parklands Kotzebue, Alaska





## So, you want to be a Junior Ranger? Follow these 3 Easy Steps to earn your badge!

- Complete 5 activities in this booklet AND the activity on page 3.
- 2. Fill out the Junior Ranger Pledge and address form on pages 25 and 26.
- **3.** Mail in pages 25-26 AND your completed activity pages. Use the envelope provided.

### Complete 10 activities, and you will earn a saber toothed cat patch, too!

### In this booklet, look for...



August showers, Bring rainbow powers. Watch for this rainbow, And many more things you will know.



Run out of space for your math problems? Need room to draw your masterpiece? Use page 23 to continue your activities.

## Explore, Learn, Protect Be a Junior Ranger!

**Explore** the land around you.



**Learn** about plants, animals, and culture in northwest Alaska.

**Protect** the parks through your words and actions.

**Directions:** Explain what you remember about visiting with a park ranger.

What did you do?\_\_\_\_\_

What did the park ranger look like? Draw the ranger.

ר <i>י</i>
\ \
\ \
1
Ŀ

-----

What did you learn?\_\_\_\_\_


Was it fun?\_\_\_\_\_

What school do you go to? \_\_\_\_\_

Tell someone what you learned! Spread the knowledge!

Parks and Protectors Directions: Fill in the blanks.

What do park rangers protect?

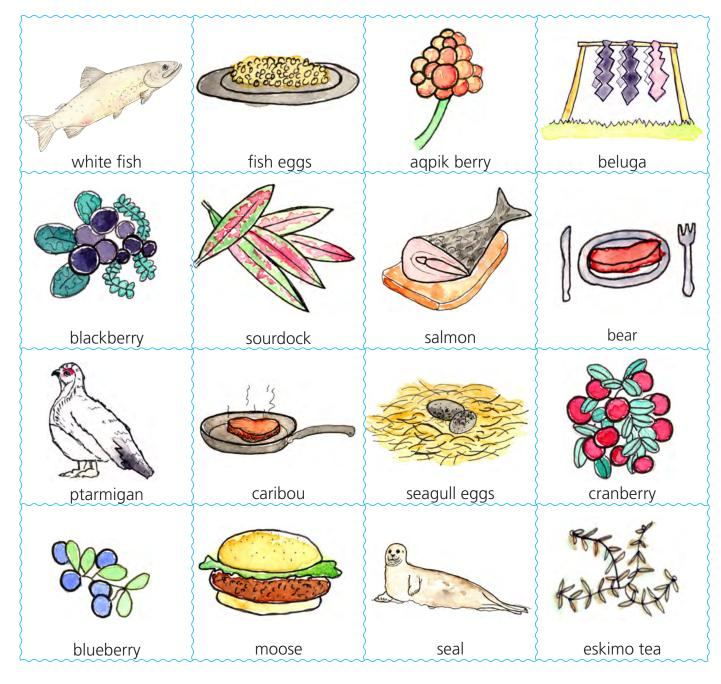


## **Dinner Bingo!**

**Directions:** Look around your home (outside, the freezer, etc.) for these foods. If you find any, circle them here on the Bingo board.

For example, if you found blueberry muffins and caribou stew, circle "blueberry" and "caribou."

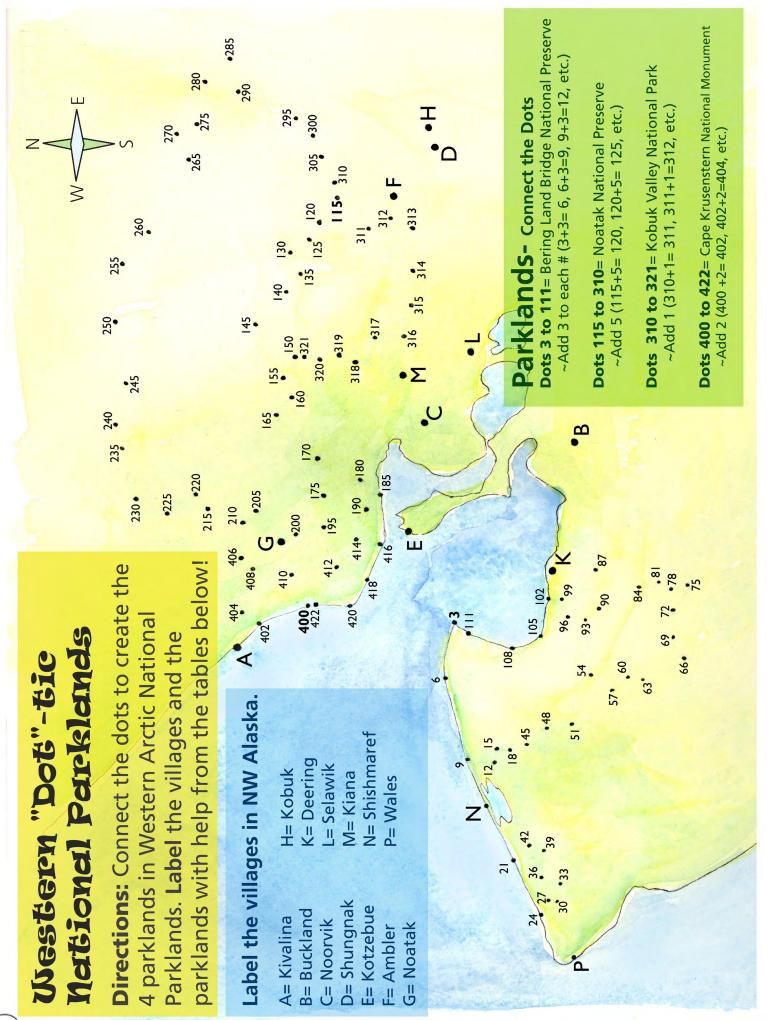
### You WIN if you find 4 in a row, 4 corners, or all 16!



#### What did you find?\_

Does it taste good?\_

Where did you find it?\_\_\_\_\_





### **Profile Pretender**

**Directions:** Create a webpage for a person you imagine by using the fun facts below. Be a dog musher or a reindeer herder! Pretend your person lived a long time ago, in 1900.

### Job: Dog Musher

OFor the last 1000 years, dogs have been used to pull sleds and supplies.

OBy 1960, almost all dog teams were replaced by snow-gos.

OMushers spent a lot of time feeding and watering their dogs. They often cooked fish.

• Mushers had to break up dog fights before anyone got hurt.

ODog teams carried the mail during the winter.

OSled dogs hauled blocks of ice for drinking water and wood for wood stoves.





### Job: Reindeer Herder

• Reindeer herding was common in NW Alaska from 1900 to 1960.

OHerders moved the herd around to find reindeer moss, grass and willows.

OHerders milked the deer everyday for food for themselves.

OHerders had to search for missing reindeer who wandered away from the herd.


OHerders had to protect the reindeer from bears, wolves, and dogs.

OHerders learned how to catch reindeer with a lasso – throw a rope around their antlers or head, like a cowboy.

### What's this? Directions on pg 8

http://	/www.my_place.cam/	Q *
	01	1
My_l	Place (my name)	
. · · · · ·	(my name)	
ž 🛌	My birthday	
	Where I live	
	What I do 🗌 dog musher	
	reindeer hero	ler
Here is a drawing of r animal!	my	
What is my da	v like?	
tinat is my da		
My job is fun l	because	
My job is scary	y because	
Here is a story	about my animals	
-		
Need more space?	Go to pg 23.	1 T
Done		10

0





**Directions**: Solve the math problems below to find out how far the arctic tern migrates south every year.

Need more room to write? Go to page 23.

1) Summer ends. The Arctic Tern flies from Kotzebue to Kachemak Bay.	564 + 436 =	20
2) With a full stomach of fish, the tern flies to San Francisco, California.	1037 +1163 =	
<ol> <li>The tern continues south to the Galapagos Islands off of the coast of South America.</li> </ol>	1350 + 2150 =	A Star
4) After plenty of rest, the Arctic Tern flies to the coast of Chile, South America.	90 x 30 =	
5) Woosh! Strong winds pull the tern westward in the South Atlantic Ocean.	70 x 20 =	
6) With the wind, the Arctic Tern makes it to Antarctica where it will stay for 2 months!	30 x 40 =	When a bird flies a long distance to a new home, or habitat, it is called migration. Birda
	Add 'em all up! <b>total =</b>	called migration. Birds migrate to find more food and shelter.

Wow, that is a total of miles! x 2 =

miles each year!

## Feet or Gears

**Directions:** Complete the math problems below to see how much \$ could be saved by walking instead of riding for 1 month.

#### Snow-go (snowmachine)

You ride a snow-go to and from school everyday for 1 month. 2 miles a day x 20 days A) 2 x 20 =

On the weekends, you play on your snow-go. 14 miles each day x 10 days B) 14 x 10 =

A) \_\_\_ miles + B) \_\_\_ = C)\_\_\_\_

Now, to find out how much \$ it costs, you have to know that gas costs \$6 per gallon and that your snow-go runs at 10 miles per gallon.

C) \_\_\_\_\_ ÷ 10 = D)

D)\_\_\_\_\_ x 6 = E)

It costs E)\_\_\_\_ dollars a month to ride!

### Walking

You walk to and from school everyday with your neighbor for one month. 2 miles x 20 days A) 2 x 20 =

On the weekends, you take walks with your family. You see a fox, a caribou, and a bunch of ptarmigan! 3 miles each day x 10 days **B) 3 x 10 =** 

B)\_\_\_\_ miles = \_\_\_\_ miles total Your legs are free,

A)\_\_\_\_ miles +

so **you spent \$0** the whole month!





### **Directions:**

- 1) Collect 3 coins. One will be your dice. The other 2 will be your game pieces.
- Begin the board game on the next page (pg12) at "Start."
- 3) Use one coin for each player (game piece).
- 4) To play : Flip the coin Heads - move your game piece 2 spaces. Tails - move your game piece 1 space.
- 5) Continue the game until someone reaches the "Finish" without dying!





and your family kill a group of muskoxen! Go forward 3 t steps. new

You

and can't walk. Go back one space.

Ouch!

You

You throw a spear at a camel but miss. No dinner tonight.

Mary all and a way

You find a big pile of chert for making new spear points! Flip again. Ade a new group le mad. Eligit

Your

accidentally

bonked you on

the head with a

new bolo - HARD.

Flip to see your fate.

Tails - you live.

Heads - you die.

friend

You made a new group of people mad. Flip to see your fate. Tails - you live. Heads - you die.

A woolly rhino charges you. Roll to see your fate. Tails - you live. Heads - you die.

You find a frozen woolly mammoth. The frozen meat is still good to eat. It's getting crowded with people. Move one step forward to get some elbow room. You get stepped on by a woolly mammoth. Roll to see your fate. Tails - you WIN the game!! Heads - you die. Sorry!

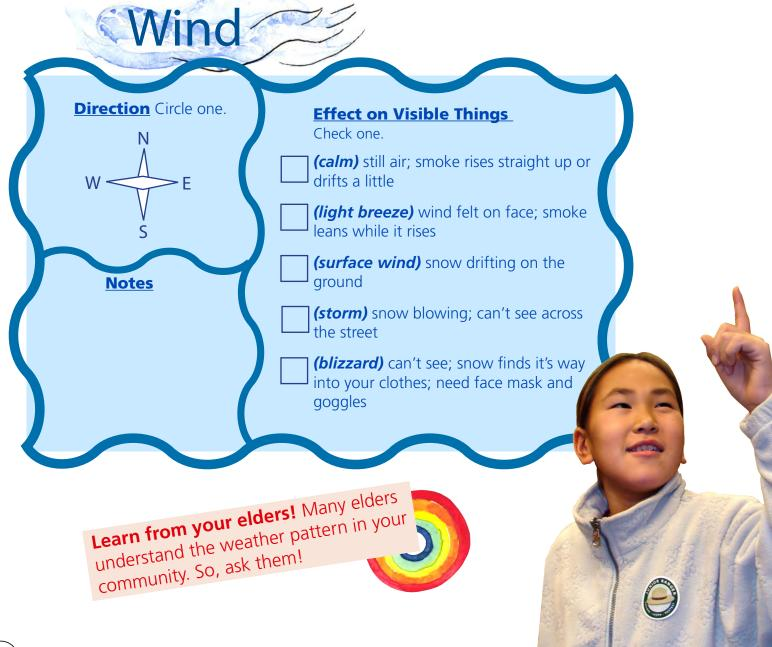
**Finish!** 

So, did you win?

What happened on your journey?



**Directions:** Record the weather every day for one week. Fill in the charts- Wind, Clouds, and Temperature. Over time, this is a great way to understand and predict the weather! Use pg 23 to continue your records.



Cloud	Everyone Weather to Stuck in ba gathering b	in rural Alaska needs to read the travel safely. You don't want to o d weather while out hunting, fish perries, or just having fun.
oud Cover Check o clear (maybe a fe clouds) cloudy (at least h	alf)	now & Rain <u>Notes</u> one ght rain ght snow
<b>overcast</b> (all clou		aining hard nowing hard
<b>Tempe</b> <u>It feels</u> <u>Degrees in F</u>		-

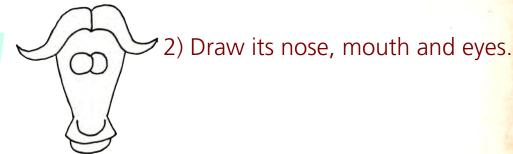
# Strong as a Musk Ox

### **Directions:** Follow these 4 steps to create a cartoon muskox.



1) Start by drawing the horns of the muskox.








3) Draw dots in the muskox's eyes, draw ears, and make some fluffy hair.

4) Draw a shaggy body and 4 hooves for feet.



Decorate your muskox with socks... chasing a fox in a box! Be creative!

## WILLIE'S FIRST CATCH

One weekend in the fall, a boy from Noatak village named Willie went to visit his *aana's* (grandmother's) home on the Wulik River. Before he left, his father gave him a fishing pole.

"If you catch a fish, give it to your aana. It is an Inupiaq tradition to give your first catch to an elder," his father told him. And off Willie went. After a day of helping Aana with chores, Willie woke up early in the morning and left her home. That

night, Aana was getting very worried because she had not seen him all day long.

"What has happened to my dear Willie?" Aana cried out across the dark tundra.

"I am right here!" exclaimed a voice just below her nose. When she looked down, all she saw was a huge fish. It was Willie with a big trout balancing on top of his head!

"I went fishing for you all day, Aana. This fish was my first catch, but I have a whole pile of fish for you to eat!" explained Willie.

Aana was very very proud of him. She fried the big fish and they were both happy as they ate it for dinner.

"Good job, my grandson," she said. "The more you give, the more you receive."

**Directions:** Give a gift to someone. The gift can be your first catch, a drawing, something you bake, a helping hand, or anything else. You decide!

### Now that you have given a gift...

What did you give?\_\_\_\_\_

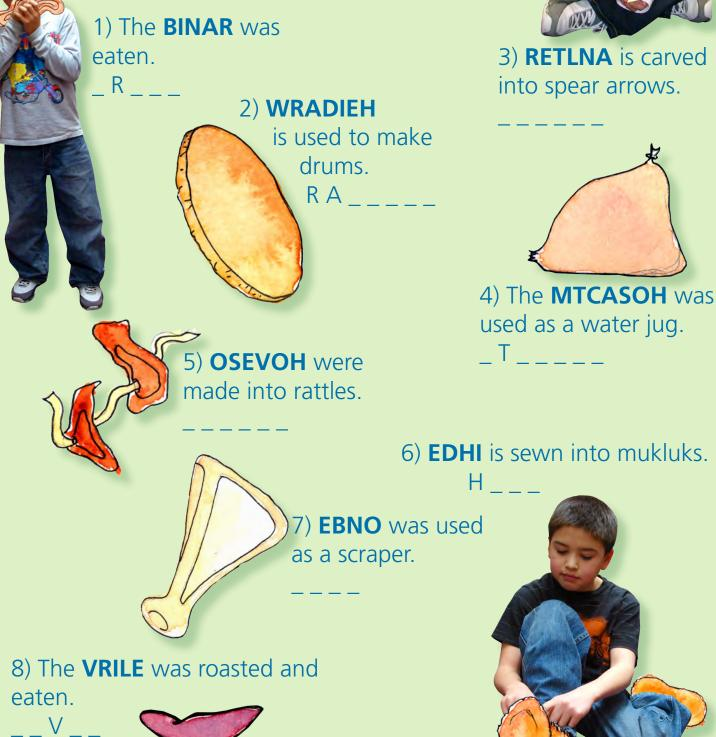
Who did you give it to?\_\_\_\_\_

How did it make you feel?\_\_\_\_\_

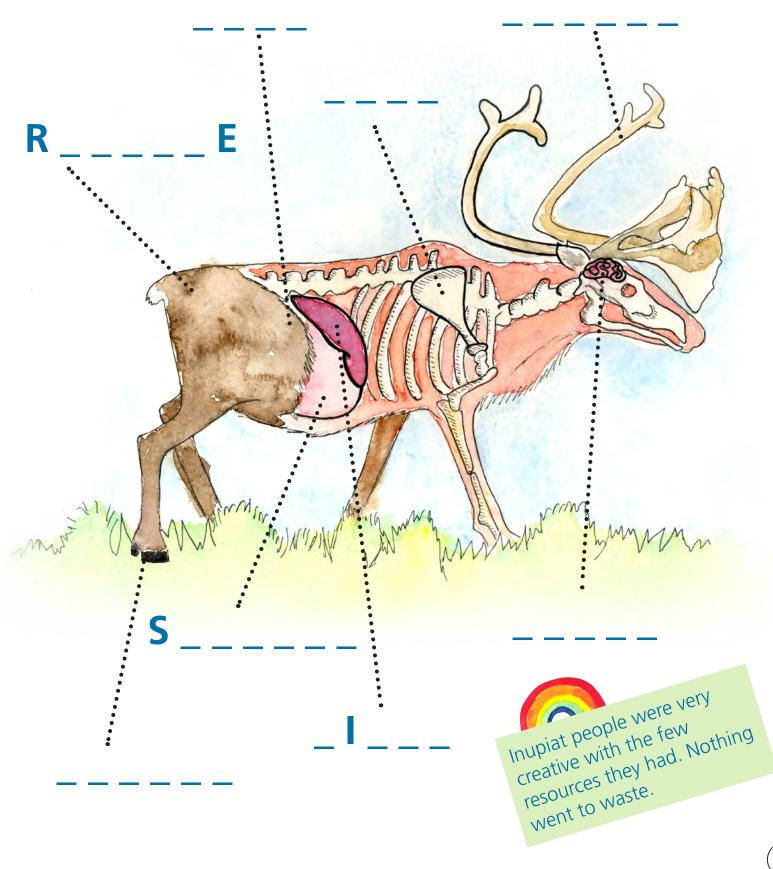
## Hunting Caribou

**Directions:** No part of the caribou was wasted after a hunt. Unscramble the letters below to find out how each part of the caribou was used.





### **Part 2:** Label each body part of the caribou using the words you just unscrambled on the last page.



## **Career Quiz**

**Directions:** Answer the multiple choice questions to find out what kind of park ranger you might like to be.

#### 1) You are a great student, so your teacher lets you take a special class. Which one would you choose?

- a. cavepainting
- b. storytelling
- c. computers
- d. First Aid/CPR

### 2) Your favorite place to take a nap is:

- a. on a caribou hide
- b. on a beanbag in your classroom
- c. next to your dog
- d. in a tent by the river

### 3) Which present would you rather get for Christmas?

- a. a collection of old bones
- b. a globe
- c. a microscope
- d. a GPS Unit

#### 4) Your teacher is taking your class to Anchorage. Which place do you want to visit?

- a. Native Heritage Museum
- b. Imaginarium (science discovery center)
- c. a fur store
- d. an outdoor gear store



#### 5) Your *taata* (grandfather) has taught you lots of skills. Your favorite thing is:

- a. making a fish net by hand
- b. speaking Inupiaq
- c. hunting caribou
- d. hiking across the mountains

### Answers:

Mostly A's- You are an archaeologist!
You study old things.
Mostly B's- You are a teacher!
Mostly C's- You are a biologist! You study animals.

**Mostly D's**- You are a backcountry ranger! You travel outside and protect the park.

Still curious? From maintenance to accounting, there are all different types of park rangers!





### **Blank Canvas**

Use this space to continue your activities.

Being a Junior Ranger is about protecting animals, plants, land, and the history of northwest Alaska. Its about having fun outside and sharing what you learn.

That's pretty Cool, but you can also earn these prizes :

- **1.** The Junior Ranger Badge Complete 5 activites in this booklet.
- 2.Badge + Saber Toothed Cat Patch Complete 10 activites.





## So, you want to be a Junior Ranger?

- Complete 5 activities in this booklet AND the activity on page 3.
- 2. Fill out the Junior Ranger Pledge (below) and the address form on page 26
- **3.** Mail in pages 25-26 AND your completed activity pages. Use the envelope provided.



As a Junior Ranger, I \_\_\_\_\_\_, promise to help protect the plants, animals, and history of Western Arctic National Parklands. I will share what I have learned about National Parks with others and will continue to explore these national treasures.

(your signature)

201

### **Address Form**

Fill out and include with your finished pages.

Name		
	Last	
AddressP.O. Box OR StreetCity	State	Zip Code
Please Check ONE:	No koop t	
_Yes, I want all of the pages back.		iem.
Hey, Ranger,	licton un	
My favorite activity was		
It was fun because		
What I thought was too hard was		
What I thought was easy was		
The coolest new thing I learned was		
Here's one thing I will do to help park	rangers:	
One more thing I want the ranger to l	know is	



This Junior Ranger booklet was funded by the National Park Foundation, national charitable partner of America's National Parks. The National Park Foundation supports the NPS Junior Ranger program as part of their nationwide effort to connect children to America's heritage and ensure the future of our national parks.

To learn more about the online NPS Junior Ranger program, visit **www.nps.gov/webrangers**.



## **Junior Ranger**

TOCROS



National Park Service U.S. Department of the Interior

Western Arctic National Parklands Kotzebue, Alaska

Western Arctic National Parklands Attn: Jr Ranger Program PO Box 1029 Kotzebue, AK 99752